CRESTLANE

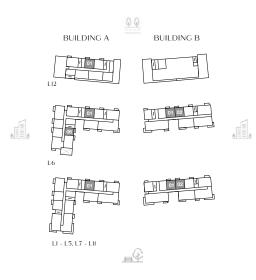
FLOOR PLANS CRESTLANE 2



I-BEDROOM

APARTMENT

I-BEDROOM TYPE A

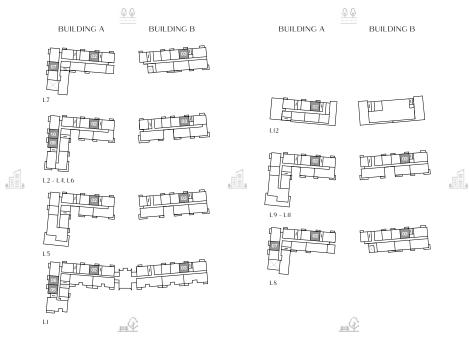


		SUITE	AREA	BALCONY AREA		TOTAL AREA	
BUILDING	UNIT NUMBER	SQM	SQFT	SQM	SQFT	SQM	SQFT
	101-201-301-401-801-901- 1001-1101	68.33	735.50	6.60	71.04	74.93	806.54
А	501-601-701	68.33	735.50	6.45	69.43	74.78	804.93
	606	68.35	735.71	6.51	70.07	74.86	805.79
	1201	68.32	735.39	6.71	72.23	75.03	807.62
	101-201-301-401-501-701- 801-901-1001-1101	68.34	735.61	6.61	71.15	74.95	806.76
	102-202-302-402-502	68.34	735.61	6.64	71.47	74.98	807.08
В	602-802-902-1002-1102	68.34	735.61	6.49	69.86	74.83	805.46
	601	68.34	735.61	6.46	69.53	74.80	805.14
	702	68.34	735.61	6.53	70.29	74.87	805.89





I-BEDROOM TYPE A - (M) AI, A3



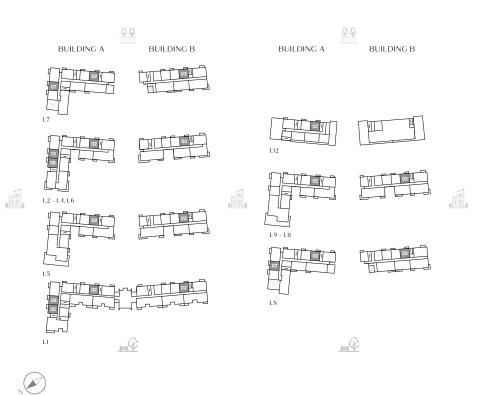
\bigcirc	
N	

BUILDING	UNIT NUMBER	SUITE	SUITE AREA		BALCONY AREA		AREA
BUILDING	UNIT NUMBER	SQM	SQFT	SQM	SQFT	SQM	SQFT
	102-202-302-402-802-902- 1002-1102	68.35	735.71	6.46	69.53	74.81	805.25
	502-602-702	68.35	735.71	6.61	71.15	74.96	806.86
	106-210-310-410-610-707- 807	68.34	735.61	6.49	69.86	74.83	805.46
А	309-409	68.15	733.56	6.50	69.97	74.65	803.53
	105	68.17	733.78	6.50	69.97	74.67	803.74
	209	68.16	733.67	6.50	69.97	74.66	803.63
	609	67.96	731.52	6.49	69.86	74.45	801.37
	1202	68.36	735.82	6.57	70.72	74.93	806.54













	BUILDING	UNIT NUMBER	SUITE AREA		BALCONY AREA		TOTAL AREA	
BUILDIN	BUILDING		SQM	SQFT	SQM	SQFT	SQM	SQFT
	В	103-203-303-403-503-703-803- 903-1003-1103	68.34	735.61	6.46	69.53	74.80	805.14
		603	68.34	735.61	6.61	71.15	74.95	806.76



PRIMARY

BEDROOM

3.84 X 4.39m

PRIMARY

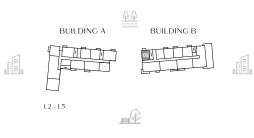
BATHROOM 170 X 3.71m -





	N							
				SUITE AREA		BALCONY AREA		AREA
	BUILDING	UNIT NUMBER	SQM	SQFT	SQM	SQFT	SQM	SQFT
	А	907 (Mirrored Variation)	68.26	734.74	6.48	69.75	74.74	804.49
	В	105	68.35	735.71	4.90	52.74	73.25	788.46
		608-708-808	68.38	736.04	4.81	51.77	73.19	787.81
		908-1008	68.39	736.14	4.81	51.77	73.20	787.92

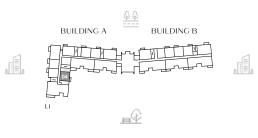




		UNIT NUMBER	SUITE AREA		BALCONY AREA		TOTAL AREA	
	BUILDING		SQM	SQFT	SQM	SQFT	SQM	SQFT
	В	208	68.40	736.25	4.87	52.42	73.27	788.67
		308-408-508	68.40	736.25	4.91	52.85	73.31	789.10



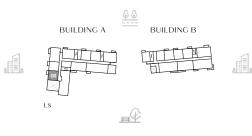




BUILDING	UNIT NUMBER	SUITE AREA		BALCONY AREA		TOTAL AREA	
		SQM	SQFT	SQM	SQFT	SQM	SQFT
А	104	67.32	724.63	6.34	68.24	73.66	792.87







\square	2
)
NC	

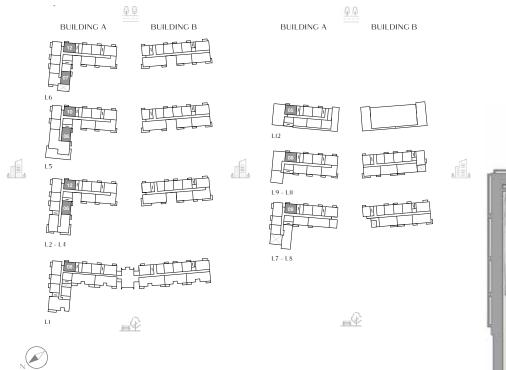
BUILDING		SUITE AREA		BALCONY AREA		TOTAL AREA	
		SQM	SQFT	SQM	SQFT	SQM	SQFT
А	806	69.63	749.49	6.32	68.03	75.95	817.52



2 - BEDROOM

APARTMENT

2-BEDROOM TYPE A AI, A3



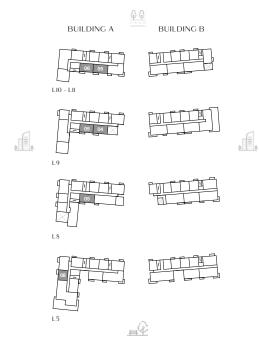
BUILDING		SUITE	AREA	BALCONY AREA		TOTAL AREA	
BUILDING	UNIT NUMBER	SQM	SQFT	SQM	SQFT	SQM	SQFT
	108-212	108.85	1171.65	6.70	72.12	115.55	1243.77
	206	103.85	1117.83	6.60	71.04	110.45	1188.87
	306-406	103.76	1116.86	6.60	71.04	110.36	1187.91
	312-809-1108	108.84	1171.54	6.70	72.12	115.54	1243.66
	412	108.84	1171.54	6.70	72.12	115.54	1243.66
	506	103.78	1117.08	6.60	71.04	110.38	1188.12
A	510-612	108.85	1171.65	6.59	70.93	115.44	1242.59
	607	103.48	1113.85	6.57	70.72	110.05	1184.57
	709	108.84	1171.54	6.55	70.50	115.39	1242.05
	908	109.04	1173.70	6.70	72.12	115.74	1245.81
	1008	103.79	1117.19	6.74	72.55	110.53	1189.74
	1205	109.02	1173.48	6.70	72.12	115.72	1245.60





2-BEDROOM TYPE A - (M) A1, A2, A3

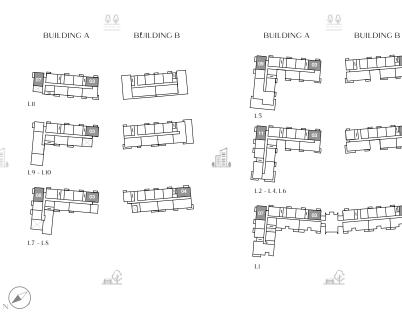




BUILDING	UNIT NUMBER	SUITE AREA		BALCONY AREA		TOTAL AREA	
		SQM	SQFT	SQM	SQFT	SQM	SQFT
	508	103.39	1112.88	6.59	70.93	109.98	1183.81
	805-905	103.84	1117.72	6.68	71.90	110.52	1189.63
	904	103.66	1115.79	6.56	70.61	110.22	1186.40
А	1005	103.44	1113.42	6.56	70.61	110.00	1184.03
	1006	103.84	1117.72	6.58	70.83	110.42	1188.55
	1105	103.45	1113.53	6.56	70.61	110.01	1184.14
	1106	103.84	1117.72	6.54	70.40	110.38	1188.12







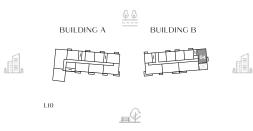
BUILDING	UNIT NUMBER	SUITE AREA		BALCONY AREA		TOTAL AREA	
BUILDING		SQM	SQFT	SQM	SQFT	SQM	SQFT
	103-203-303-403-803-903- 1003-1103	103.59	1115.03	6.34	68.24	109.93	1183.28
А	107-211-503-603-611-703-708- 808	103.59	1115.03	6.48	69.75	110.07	1184.78
	311-411-509	103.58	1114.93	6.48	69.75	110.06	1184.68
	1107	103.60	1115.14	6.49	69.86	110.09	1185.00
	104	103.64	1115.57	6.48	69.75	110.12	1185.32
В	204-304-404-504-604-704- 804	103.63	1115.46	6.48	69.75	110.11	1185.21





2-BEDROOM TYPE C





\square	

	BUILDING		SUITE AREA		BALCONY AREA		TOTAL AREA	
		UNIT NUMBER	SQM	SQFT	SQM	SQFT	SQM	SQFT
	В	1004	112.02	1205.77	6.58	70.83	118.60	1276.60



2-BEDROOM TYPE D

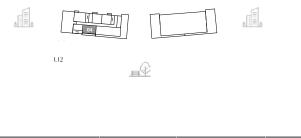




F			SUITE	AREA	BALCON	NY AREA	TOTAL AREA		
	BUILDING	UNIT NUMBER	SQM	SQFT	SQM	SQFT	SQM	SQFT	
	А	608	117.52	1264.97	7.99	86.00	125.51	1350.98	







<u>\$</u> \$

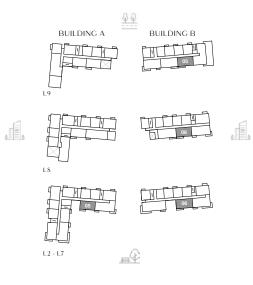
BUILDING B

BUILDING A

			SUITE AREA		BALCONY AREA		TOTAL AREA	
В	UILDING	UNIT NUMBER	SQM	SQFT	SQM	SQFT	SQM	SQFT
	А	1204	104.74	1127.41	18.54	199.56	123.28	1326.97

2-BEDROOM + MAID TYPE A



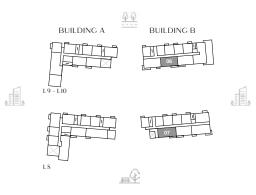


	JILDING UNIT NUMBER	SUITE AREA		BALCONY AREA		TOTAL AREA	
BUILDING		SQM	SQFT	SQM	SQFT	SQM	SQFT
	205-305-405	120.48	1296.84	9.97	107.32	130.45	1404.15
A	505-605-705	120.48	1296.84	9.86	106.13	130.34	1402.97
	206-306-406-506-606	120.67	1298.88	9.97	107.32	130.64	1406.20
В	706-905	120.49	1296.94	9.97	107.32	130.46	1404.26
	806	120.31	1295.01	9.97	107.32	130.28	1402.32









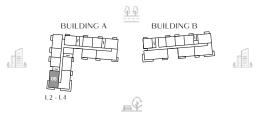
BUILDING		SUITE AREA		BALCONY AREA		TOTAL AREA	
	UNIT NUMBER	SQM	SQFT	SQM	SQFT	SQM	SQFT
В	807-906-1006	120.76	1299.85	9.54	102.69	130.30	1402.54



2-BEDROOM + MAID TYPE B







	UNIT NUMBER	SUITE AREA		BALCONY AREA		TOTAL AREA	
BUILDING		SQM	SQFT	SQM	SQFT	SQM	SQFT
	208	124.44	1339.46	14.35	154.46	138.79	1493.92
A	308-408	124.43	1339.35	14.35	154.46	138.78	1493.82

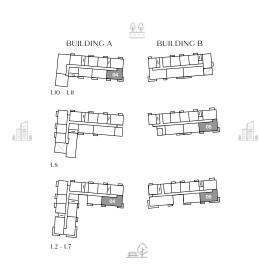


3-BEDROOM

APARTMENT

3-BEDROOM TYPE A

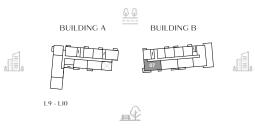




BUILDING	UNIT NUMBER	SUITE AREA		BALCONY AREA		TOTAL AREA	
		SQM	SQFT	SQM	SQFT	SQM	SQFT
	204-1004	148.11	1594.24	18.56	199.78	166.67	1794.02
	304-404	148.11	1594.24	18.19	195.80	166.30	1790.04
А	504	148.11	1594.24	18.67	200.96	166.78	1795.20
	604-704	148.11	1594.24	18.66	200.85	166.77	1795.10
	1104	148.11	1594.24	18.52	199.35	166.63	1793.59
В	205-305-405-505-705-805	148.10	1594.14	18.56	199.78	166.66	1793.91
В	605	148.31	1596.40	18.45	198.59	166.76	1794.99





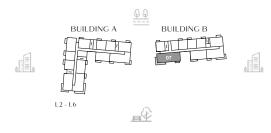


BUILDING			SUITE AREA		BALCONY AREA		TOTAL AREA	
	UNIT NUMBER	SQM	SQFT	SQM	SQFT	SQM	SQFT	
	P	907	147.94	1592.41	18.45	198.59	166.39	1791.01
	В	1007	147.95	1592.52	18.45	198.59	166.40	1791.11



3-BEDROOM TYPE B



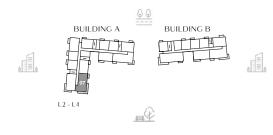


BUILDING	UNIT NUMBER	SUITE AREA		BALCONY AREA		TOTAL AREA	
		SQM	SQFT	SQM	SQFT	SQM	SQFT
В	207-307-407-507-607	180.34	1941.16	21.34	229.70	201.68	2170.87



3-BEDROOM TYPE C





		SUITE	SUITE AREA		BALCONY AREA		_ AREA
BUILDING		SQM	SQFT	SQM	SQFT	SQM	SQFT
	207	147.33	1585.85	34.08	366.83	181.41	1952.68
А	307-407	147.44	1587.03	33.94	365.33	181.38	1952.36



3-BEDROOM TYPE D







L10

N

BUILDING		SUITE AREA		BALCONY AREA		TOTAL AREA	
	UNIT NUMBER	SQM	SQFT	SQM	SQFT	SQM	SQFT
В	1005	154.07	1658.40	9.97	107.32	164.04	1765.71















	UNIT NUMBER	SUITE AREA		BALCONY AREA		TOTAL AREA	
BUILDING		SQM	SQFT	SQM	SQFT	SQM	SQFT
В	904 (Lower Level)	190.13	2046.54	127.79	1375.52	317.92	3422.06
(With Double-Height Void)	904 (Upper Level)	4.12	44.35	0.00	0.00	4.12	44.35
	904 (Total)	194.25	2090.89	127.79	1375.52	322.04	3466.41

3-BEDROOM TYPE G







₽

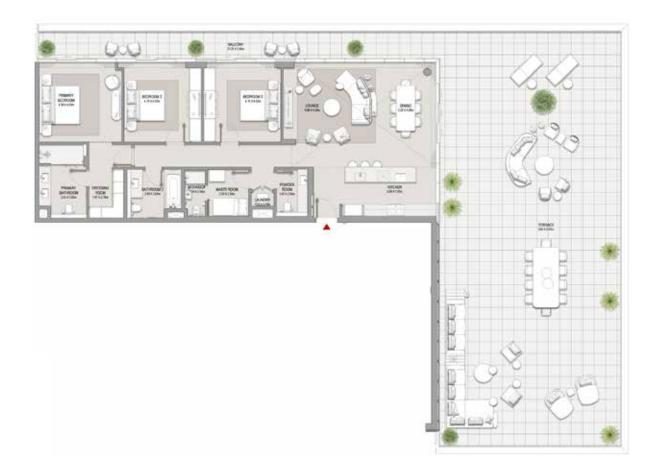
L12

	UNIT NUMBER	SUITE AREA		BALCONY AREA		TOTAL AREA	
BUILDING		SQM	SQFT	SQM	SQFT	SQM	SQFT
А	1203 (Lower Level)	178.17	1917.81	244.12	2627.69	422.29	4545.49
(With Double-Height	1203 (Upper Level)	3.35	36.06	0.00	0.00	3.35	36.06
Void)	1203 (Total)	181.52	1953.87	244.12	2627.69	425.64	4581.55



3-BEDROOM TYPE G - (M)











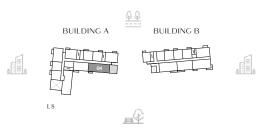
LII

	1
	- + - · ·

	UNIT NUMBER	SUITE AREA		BALCONY AREA		TOTAL AREA	
BUILDING		SQM	SQFT	SQM	SQFT	SQM	SQFT
В	1105 (Lower Level)	178.17	1917.81	244.37	2630.38	422.54	4548.18
(With Double-Height	1105 (Upper Level)	4.30	46.28	0.00	0.00	4.30	46.28
Void)	1105 (Total)	182.47	1964.09	244.37	2630.38	426.84	4594.47







BUILDING	UNIT NUMBER	SUITE AREA		BALCONY AREA		TOTAL AREA	
		SQM	SQFT	SQM	SQFT	SQM	SQFT
А	804 (Lower Level)	188.46	2028.57	82.07	883.39	270.53	2911.96
(With Double-Height	804 (Upper Level)	3.26	35.09	0.00	0.00	3.26	35.09
Void)	804 (Total)	191.72	2063.66	82.07	883.39	273.79	2947.05



3-BEDROOM TYPE I



BUILDING A BUILDING B

. ₽ 

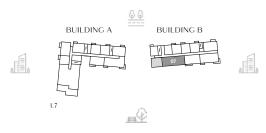
LII

		UNIT NUMBER	SUITE AREA		BALCONY AREA		TOTAL AREA	
	BUILDING		SQM	SQFT	SQM	SQFT	SQM	SQFT
	В	1104 (Lower Level)	177.83	1914.15	244.39	2630.59	422.22	4544.74
	(With Double-Height Void)	1104 (Upper Level)	3.76	40.47	0.00	0.00	3.76	40.47
		IIO4 (Total)	181.59	1954.62	244.39	2630.59	425.98	4585.21



3-BEDROOM TYPE J





	UNIT NUMBER	SUITE AREA		BALCONY AREA		TOTAL AREA	
BUILDING		SQM	SQFT	SQM	SQFT	SQM	SQFT
В	707 (Lower Level)	200.53	2158.49	78.26	842.38	278.79	3000.87
(With Double-Height	707 (Upper Level)	3.12	33.58	0.00	0.00	3.12	33.58
Void)	707 (Total)	203.65	2192.07	78.26	842.38	281.91	3034.45

DISCLAIMER: PLANS, DETAILS AND UNIT ORIENTATION INCLUDED ARE INDICATIVE ONLY AND ARE SUBJECT TO CHANGE BY THE DEVELOPER/SELLER AT ITS SOLE DISCRETION WITHOUT NOTICE AND/OR LIABILITY. ALL IMACES, INCLUDING FEATURES, FINISHES, FURNISHINGS, VIEW AND SCALE ARE ILLUSTRATIVE ONLY. FINAL AREAS, ORIENTATION, DIMENSIONS, LAYOUT AND MATERIALS MAY DIFFER FROM THOSE STATED.



CITY WALK

CRESTLANE





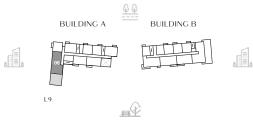


LI0

		SUITE AREA		BALCONY AREA		TOTAL AREA	
BUILDING UNIT NU	UNIT NUMBER	SQM	SQFT	SQM	SQFT	SQM	SQFT
А	1007 (Lower Level)	177.93	1915.22	91.71	987.16	269.64	2902.38
(With Double-Height	1007 (Upper Level)	3.38	36.38	0.00	0.00	3.38	36.38
Void)	1007 (Total)	181.31	1951.60	91.71	987.16	273.02	2938.76







BUILDING	UNIT NUMBER	SUITE AREA		BALCONY AREA		TOTAL AREA	
		SQM	SQFT	SQM	SQFT	SQM	SQFT
А	906	176.57	1900.58	74.10	797.61	250.67	2698.19



4-BEDROOM









		DING UNIT NUMBER	SUITE AREA		BALCONY AREA		TOTAL AREA	
	BUILDING		SQM	SQFT	SQM	SQFT	SQM	SQFT
	А	706 (Lower Level)	277.41	2986.02	165.59	1782.40	443.00	4768.41
	(With Double-Height Void)	706 (Upper Level)	4.71	50.70	0.00	0.00	4.71	50.70
		706 (Total)	282.12	3036.71	165.59	1782.40	447.71	4819.11

4-BEDROOM TYPE B







	BUILDING	UNIT NUMBER	SUITE AREA		BALCONY AREA		TOTAL AREA	
			SQM	SQFT	SQM	SQFT	SQM	SQFT
	А	507 (Lower Level)	275.12	2961.37	151.30	1628.58	426.42	4589.95
	(With Double-Height Void)	507 (Upper Level)	5.30	57.05	0.00	0.00	5.30	57.05
		507 (Total)	280.42	3018.42	151.30	1628.58	431.72	4647.00

4-BEDROOM



DUPLEX TYPE A LOWER LEVEL



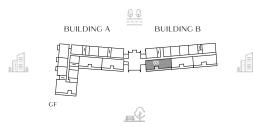


BUILDING		SUITE	AREA	BALCON	NY AREA	TOTAL AREA		
BUILDING	UNIT NUMBER	SQM	SQFT	SQM	SQFT	SQM	SQFT	
В	G03 (Lower Level)	168.39	1812.53	100.22	1078.76	268.61	2891.29	
(With Double-Height	G03 (Upper Level)	147.50	1587.68	10.34	111.30	157.84	1698.98	
Void)	G03 (Total)	315.89	3400.21	110.56	1190.06	426.45	4590.27	



DUPLEX TYPE A UPPER LEVEL





		SUITE AREA		BALCONY AREA		TOTAL AREA	
BUILDING	UNIT NUMBER	SQM	SQFT	SQM	SQFT	SQM	SQFT
В	G03 (Lower Level)	168.39	1812.53	100.22	1078.76	268.61	2891.29
(With Double-Height	G03 (Upper Level)	147.50	1587.68	10.34	111.30	157.84	1698.98
Void)	G03 (Total)	315.89	3400.21	110.56	1190.06	426.45	4590.27



DUPLEX TYPE A LOWER LEVEL - (M)





BUILDING		SUITE AREA		BALCON	IY AREA	TOTAL AREA		
	UNIT NUMBER	SQM	SQFT	SQM	SQFT	SQM	SQFT	
А	G0I (Lower Level)	168.39	1812.53	100.22	1078.76	268.61	2891.29	
(With Double-Height	G0I (Upper Level)	147.32	1585.74	10.34	111.30	157.66	1697.04	
Void)	G0I (Total)	315.71	3398.27	110.56	1190.06	426.27	4588.33	
А	G02 (Lower Level)	168.76	1816.52	100.36	1080.27	269.12	2896.78	
(With Double-Height Void)	G02 (Upper Level)	147.69	1589.72	10.41	112.05	158.10	1701.77	
	G02 (Total)	316.45	3406.24	110.77	1192.32	427.22	4598.56	

		SUITE AREA		BALCON	IY AREA	TOTAL AREA		
BUILDING	UNIT NUMBER	SQM	SQFT	SQM	SQFT	SQM	SQFT	
В	G0I (Lower Level)	168.38	1812.43	100.22	1078.76	268.60	2891.19	
(With Double-Height	G0I (Upper Level)	147.28	1585.31	10.35	111.41	157.63	1696.72	
Void)	G0I (Total)	315.66	3397.74	110.57	1190.17	426.23	4587.90	
в	G02 (Lower Level)	168.45	1813.18	100.15	1078.01	268.60	2891.19	
(With Double-Height	G02 (Upper Level)	147.35	1586.06	10.35	111.41	157.70	1697.47	
Void)	G02 (Total)	315.80	3399.24	110.50	1189.41	426.30	4588.66	



DUPLEX TYPE A UPPER LEVEL - (M)



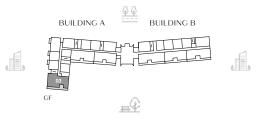


			SUITE AREA		BALCONY AREA		TOTAL AREA	
BUILDING	UNIT NUMBER	SQM	SQFT	SQM	SQFT	SQM	SQFT	
А	G0I (Lower Level)	168.39	1812.53	100.22	1078.76	268.61	2891.29	
(With Double-Height	G0I (Upper Level)	147.32	1585.74	10.34	111.30	157.66	1697.04	
Void)	G0I (Total)	315.71	3398.27	110.56	1190.06	426.27	4588.33	
А	G02 (Lower Level)	168.76	1816.52	100.36	1080.27	269.12	2896.78	
(With Double-Height	G02 (Upper Level)	147.69	1589.72	10.41	112.05	158.10	1701.77	
Void)	G02 (Total)	316.45	3406.24	110.77	1192.32	427.22	4598.56	

		SUITE AREA		BALCONY AREA		TOTAL AREA	
BUILDING	UNIT NUMBER	SQM	SQFT	SQM	SQFT	SQM	SQFT
В	G0I (Lower Level)	168.38	1812.43	100.22	1078.76	268.60	2891.19
(With Double-Height	G0I (Upper Level)	147.28	1585.31	10.35	111.41	157.63	1696.72
Void)	G01 (Total)	315.66	3397.74	110.57	1190.17	426.23	4587.90
В	G02 (Lower Level)	168.45	1813.18	100.15	1078.01	268.60	2891.19
(With Double-Height	G02 (Upper Level)	147.35	1586.06	10.35	111.41	157.70	1697.47
Void)	G02 (Total)	315.80	3399.24	110.50	1189.41	426.30	4588.66

DUPLEX TYPE B LOWER LEVEL



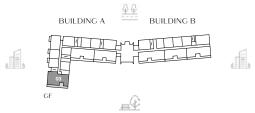


			SUITE	E AREA	BALCON	NY AREA	TOTAL AREA	
I	BUILDING	UNIT NUMBER	SQM	SQFT	SQM	SQFT	SQM	SQFT
	А	G03 (Lower Level)	177.63	1911.99	92.42	994.80	270.05	2906.79
	(With Double-Height	G03 (Upper Level)	187.13	2014.25	6.06	65.23	193.19	2079.48
	Void)	G03 (Total)	364.76	3926.24	98.48	1060.03	463.24	4986.27



DUPLEX TYPE B UPPER LEVEL





BUILDING		SUITE AREA		BALCONY AREA		TOTAL AREA	
BUILDING	UNIT NUMBER	SQM	SQFT	SQM	SQFT	SQM	SQFT
А	G03 (Lower Level)	177.63	1911.99	92.42	994.80	270.05	2906.79
(With Double-Height	G03 (Upper Level)	187.13	2014.25	6.06	65.23	193.19	2079.48
Void)	G03 (Total)	364.76	3926.24	98.48	1060.03	463.24	4986.27



CRESTLANE

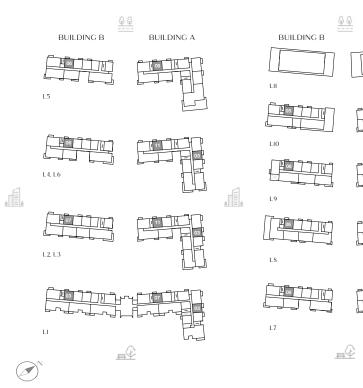
FLOOR PLANS CRESTLANE 3



I-BEDROOM

APARTMENT

CITY WALK CRESTLANE



BUILDING A

08

1 09

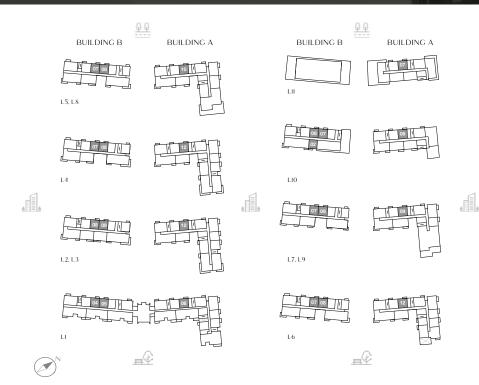
		SUITE	AREA	BALCON	Y AREA	TOTAL AREA	
BUILDING	UNIT NUMBER	SQM	SQFT	SQM	SQFT	SQM	SQFT
	103-203-303-703-803	68.34	735.61	6.60	71.04	74.94	806.65
	107-211-311-411-509-908- 1106	68.42	736.47	4.86	52.31	73.28	788.78
	708-809	68.42	736.47	4.97	53.50	73.39	789.96
А	403	68.34	735.61	6.59	70.93	74.93	806.54
	603	68.34	735.61	6.71	72.23	75.05	807.83
	611	68.44	736.68	4.86	52.31	73.30	788.99
	1007	68.43	736.57	4.86	52.31	73.29	788.89
В	103-207-307-406-506- 606-806-906-1005	68.35	735.71	6.43	69.21	74.78	804.93
	706	68.24	734.53	6.42	69.10	74.66	803.63





I-BEDROOM TYPE A - (M) A2, A4





		SUITE	AREA	BALCONY AREA		TOTAL AREA	
BUILDING	UNIT NUMBER	SQM	SQFT	SQM	SQFT	SQM	SQFT
	212-312-412-510-810-909- 1008-1107	68.42	736.47	4.84	52.10	73.26	788.56
А	108	68.43	736.57	4.84	52.10	73.27	788.67
	612	68.41	736.36	4.84	52.10	73.25	788.46
	709	68.42	736.47	4.95	53.28	73.37	789.75
	104-208-308-407-507-607- 707-907-1006	68.34	735.61	6.52	70.18	74.86	805.79
	105-209-309-408-508-608	68.33	735.50	6.25	67.27	74.58	802.77
	808-1007	68.34	735.61	6.25	67.27	74.59	802.88
В	708	68.44	736.68	6.26	67.38	74.70	804.06
	807	68.33	735.50	6.52	70.18	74.85	805.68
	908	68.32	735.39	6.25	67.27	74.57	802.66
	1002	68.30	735.18	6.53	70.29	74.83	805.46





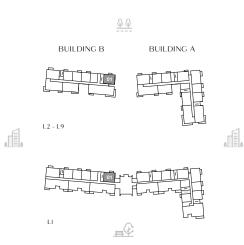
I-BEDROOM TYPE B

CITY WALK CRESTLANE



DISCLAIMER: PLANS, DETAILS AND UNIT ORIENTATION INCLUDED ARE INDICATIVE ONLY AND ARE SUBJECT TO CHANGE BY THE DEVELOPER/SELLER AT ITS SOLE DISCRETION WITHOUT NOTICE AND/OR LIABILITY. ALL IMAGES, INCLUDING FEATURES, FINISHIES, VIEW AND SCALE ARE ILLUSTRATIVE ONLY. FINAL AREAS, ORIENTATION, DIMENSIONS, LAYOUT AND MATERIALS MAY DIFFER FROM THOSE STATED.



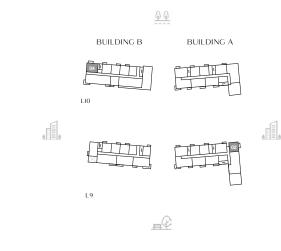


		SUITE AREA		BALCON	NY AREA	TOTAL AREA	
BUILDING	UNIT NUMBER	SQM	SQFT	SQM	SQFT	SQM	SQFT
	101-201	68.40	736.25	4.80	51.67	73.20	787.92
	301-501-601	68.39	736.14	4.81	51.77	73.20	787.92
	401	68.39	736.14	4.80	51.67	73.19	787.81
В	701	68.28	734.96	4.80	51.67	73.08	786.63
	801	68.41	736.36	4.81	51.77	73.22	788.13
	901	68.42	736.47	4.81	51.77	73.23	788.24

I-BEDROOM TYPE C

CITY WALK CRESTLANE





BUILDING		SUITE AREA		BALCONY AREA		TOTAL AREA	
		SQM	SQFT	SQM	SQFT	SQM	SQFT
А	902	68.07	732.70	4.70	50.59	72.77	783.29
В	1004	68.14	733.45	4.65	50.05	72.79	783.51



I-BEDROOM TYPE D

CITY WALK CRESTLANE





BUILDING B

BUILDING A



BUILDING		SUITE AREA		BALCONY AREA		TOTAL AREA	
	UNIT NUMBER	SQM	SQFT	SQM	SQFT	SQM	SQFT
А	105	67.00	721.18	4.76	51.24	71.76	772.42



I-BEDROOM TYPE E

CITY WALK CRESTLANE





<u>\$</u> \$

BUILDING A

BUILDING B

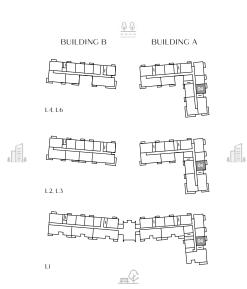
		SUITE AREA		BALCONY AREA		TOTAL AREA	
BUILDING	UNIT NUMBER	SQM	SQFT	SQM	SQFT	SQM	SQFT
А	804	69.27	745.62	6.46	69.53	75.73	815.15



I-BEDROOM TYPE F

CITY WALK CRESTLANE





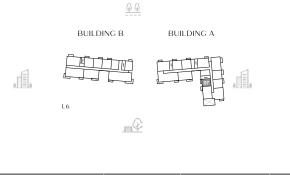
	BUILDING UNIT NUMBER	SUITE AREA		BALCONY AREA		TOTAL AREA	
BUILDING		SQM	SQFT	SQM	SQFT	SQM	SQFT
	104-204	68.15	733.56	6.64	71.47	74.79	805.03
	304	68.16	733.67	6.63	71.36	74.79	805.03
A	404	68.14	733.45	6.63	71.36	74.77	804.82
	604	67.94	731.30	6.78	72.98	74.72	804.28



I-BEDROOM TYPE F - (M)

CITY WALK CRESTLANE





		SUITE AREA		BALCONY AREA		TOTAL AREA	
BUILDING	UNIT NUMBER	SQM	SQFT	SQM	SQFT	SQM	SQFT
А	607	68.19	733.99	6.54	70.40	74.73	804.39

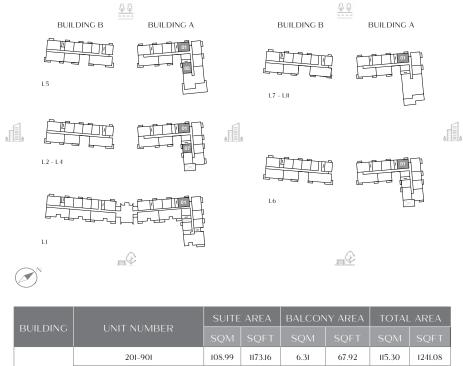


2 - BEDROOM

APARTMENT

2-BEDROOM TYPE A A1, A3

CITY WALK CRESTLANE



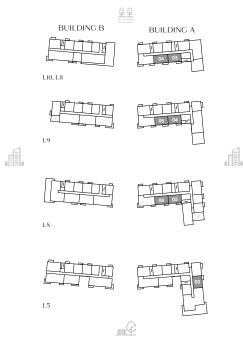
		SUITE	AREA	BALCON	NY AREA	TOTAL	_ AREA
BUILDING	UNIT NUMBER	SQM	SQFT	SQM	SQFT	SQM	SQFT
	201-901	108.99	1173.16	6.31	67.92	115.30	1241.08
	101	108.99	1173.16	6.32	68.03	115.31	1241.19
	207	103.84	1117.72	6.54	70.40	110.38	1188.12
	301	108.99	1173.16	6.17	66.41	115.16	1239.57
	307	103.84	1117.72	6.54	70.40	110.38	1188.12
А	401	108.99	1173.16	6.27	67.49	115.26	1240.65
	407	103.84	1117.72	6.54	70.40	110.38	1188.12
	501	109.00	1173.27	6.31	67.92	115.31	1241.19
	505	103.84	1117.72	6.54	70.40	110.38	1188.12
	601	108.99	1173.16	6.28	67.60	115.27	1240.76
	701	109.00	1173.27	6.31	67.92	115.31	1241.19
	801	108.82	1171.33	6.31	67.92	115.13	1239.25
	1001-1101	103.78	1117.08	6.35	68.35	110.13	1185.43





2-BEDROOM TYPE A - (M) A1, A2

CITY WALK CRESTLANE



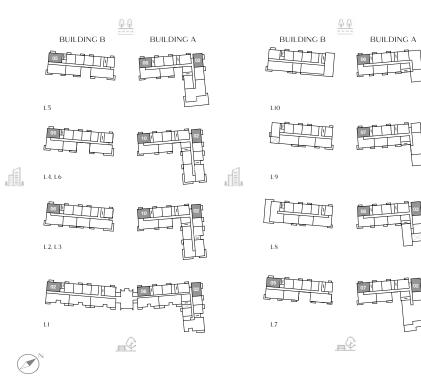
		1	
LIOUNGE CHILIDA	BEDROOM 2 366 X 437m		PRIMARY BEDROOM 310 X374m
DINING 45222-0m			DRESSING
		ri.	260 X 1.86H
KITCHEN KIIX280H	BATHROOM		PRIMARY BATHROOM 201 X Z ADH

	NG UNIT NUMBER	SUITE AREA		BALCONY AREA		TOTAL AREA	
BUILDING		SQM	SQFT	SQM	SQFT	SQM	SQFT
	503	103.42	1113.20	6.69	72.01	110.11	1185.21
	805-904-1003-1103	103.58	1114.93	6.53	70.29	110.11	1185.21
А	806	103.45	1113.53	8.48	91.28	111.93	1204.80
	905-1004	103.45	1113.53	6.52	70.18	109.97	1183.71
	1104	103.45	1113.53	6.35	68.35	109.80	1181.88



2-BEDROOM TYPE B

CITY WALK CRESTLANE



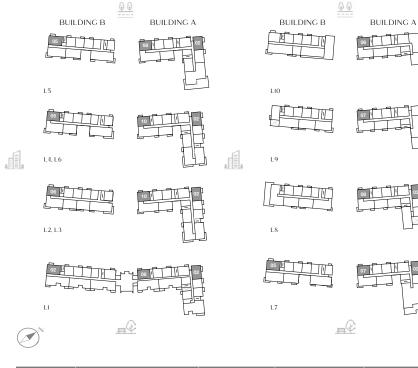
BUILDING	UNIT NUMBER	SUITE AREA		BALCONY AREA		TOTAL AREA	
	UNIT NUMBER	SQM	SQFT	SQM	SQFT	SQM	SQFT
	102	103.54	1114.50	6.49	69.86	110.03	1184.35
	106-210-310-410-907-1006	103.56	1114.71	6.49	69.86	110.05	1184.57
	202-302-402	103.55	1114.60	6.49	69.86	110.04	1184.46
А	502-702-802	103.55	1114.60	6.63	71.36	110.18	1185.97
	508-602	103.55	1114.60	6.60	71.04	110.15	1185.64
	610	103.56	1114.71	6.60	71.04	110.16	1185.75
	707-808	103.56	1114.71	6.63	71.36	110.19	1186.08





2-BEDROOM TYPE B (CONTINUED)

CITY WALK



BUILDING	UNIT NUMBER	SUITE AREA		BALCONY AREA		TOTAL AREA	
		SQM	SQFT	SQM	SQFT	SQM	SQFT
	705	103.68	1116.00	6.49	69.86	110.17	1185.86
В	102	103.57	1114.82	6.35	68.35	109.92	1183.17
В	206-405	103.56	1114.71	6.49	69.86	110.05	1184.57
	306-505-605	103.57	1114.82	6.49	69.86	110.06	1184.68

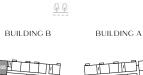


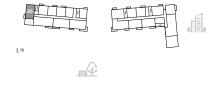


2-BEDROOM TYPE C

CITY WALK







		SUITE AREA		BALCONY AREA		TOTAL AREA	
BUILDING	UNIT NUMBER	SQM	SQFT	SQM	SQFT	SQM	SQFT
В	905	111.22	1197.16	6.36	68.46	117.58	1265.62

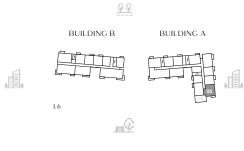


2-BEDROOM TYPE D

CITY WALK CRESTLANE







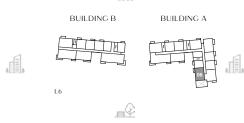
		SUITE AREA		BALCONY AREA		TOTAL AREA	
BUILDING	UNIT NUMBER	SQM	SQFT	SQM	SQFT	SQM	SQFT
А	605	117.47	1264.44	8.25	88.80	125.72	1353.24



2-BEDROOM TYPE F

CITY WALK CRESTLANE





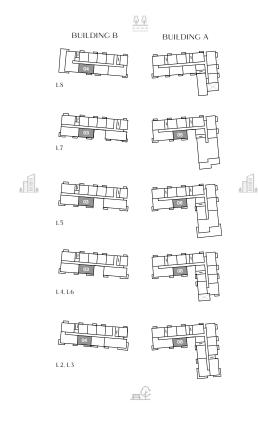
<u>\$</u> \$

		SUITE AREA		BALCONY AREA		TOTAL AREA	
BUILDING		SQM	SQFT	SQM	SQFT	SQM	SQFT
А	606	103.66	1115.79	4.99	53.71	108.65	1169.50



2-BEDROOM + MAID TYPE A

CITY WALK CRESTLANE



				1			
		SUITE	AREA	BALCON	NY AREA	TOTAL AREA	
BUILDING	UNIT NUMBER	SQM	SQFT	SQM	SQFT	SQM	SQFT
	208-408-506-705	120.67	1298.88	8.29	89.23	128.96	1388.11
А	308	120.69	1299.10	8.29	89.23	128.98	1388.33
	608	120.67	1298.88	8.28	89.13	128.95	1388.01
	204-304-804	120.49	1296.94	8.27	89.02	128.76	1385.96
В	403	120.12	1292.96	8.27	89.02	128.39	1381.98
	503-603	120.09	1292.64	8.27	89.02	128.36	1381.66
	703	120.67	1298.88	8.27	89.02	128.94	1387.90

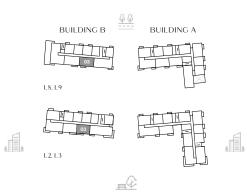




2-BEDROOM + MAID TYPE A - (M)

CITY WALK CRESTLANE





1	
(]	
C	

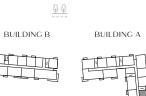
BUILDING UNIT		SUITE AREA		BALCONY AREA		TOTAL AREA	
	UNIT NUMBER	SQM	SQFT	SQM	SQFT	SQM	SQFT
В	203-303-803-903	120.87	1301.03	9.88	106.35	130.75	1407.38



2-BEDROOM + MAID TYPE B

CITY WALK





L2-L4

BALCONY AREA 205 124.45 1339.57 13.88 149.40 138.33 1488.97 А 305 124.45 1339.57 14.21 152.96 138.66 1492.52 405 124.47 1339.78 14.21 152.96 138.68 1492.74



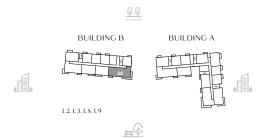
3-BEDROOM

APARTMENT

3-BEDROOM TYPE A

CITY WALK



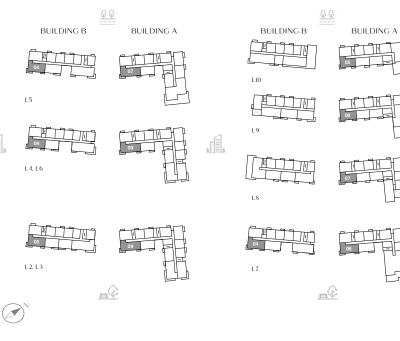


BUILDING	UNIT NUMBER	SUITE AREA		BALCONY AREA		TOTAL AREA	
		SQM	SQFT	SQM	SQFT	SQM	SQFT
В -	202	147.92	1592.20	20.20	217.43	168.12	1809.63
	302	147.91	1592.09	20.19	217.32	168.10	1809.41
	802	147.90	1591.98	20.20	217.43	168.10	1809.41
	902	147.82	1591.12	20.19	217.32	168.01	1808.44



3-BEDROOM TYPE A - (M)

CITY WALK



		SUITE AREA		BALCONY AREA		TOTAL AREA	
BUILDING	UNIT NUMBER	SQM	SQFT	SQM	SQFT	SQM	SQFT
	209	148.04	1593.49	20.09	216.25	168.13	1809.74
	309	148.07	1593.81	19.73	212.37	167.80	1806.18
	409	148.07	1593.81	20.05	215.82	168.12	1809.63
	507	148.09	1594.03	20.02	215.49	168.11	1809.52
А	609	148.07	1593.81	20.01	215.39	168.08	1809.20
	706	148.07	1593.81	20.09	216.25	168.16	1810.06
	807	148.07	1593.81	20.19	217.32	168.26	1811.14
	906	148.06	1593.70	20.20	217.43	168.26	1811.14
	1005	148.07	1593.81	20.20	217.43	168.27	1811.24
В	205-305-404-504-604-704	148.06	1593.70	20.20	217.43	168.26	1811.14

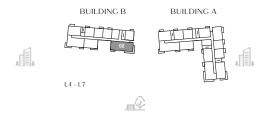




3-BEDROOM TYPE B

CITY WALK





	BUILDING UNIT NUMBER	SUITE AREA		BALCONY AREA		TOTAL AREA	
BUILDING		SQM	SQFT	SQM	SQFT	SQM	SQFT
В	402-502-602-702	180.30	1940.73	21.71	233.68	202.01	2174.42



3-BEDROOM TYPE C

CITY WALK



BUILDING B BUILDING A

_**⊒**€

BUILDING	UNIT NUMBER	SUITE AREA		BALCONY AREA		TOTAL AREA	
		SQM	SQFT	SQM	SQFT	SQM	SQFT
A	206	147.37	1586.28	33.92	365.11	181.29	1951.39
	306	147.34	1585.95	33.88	364.68	181.22	1950.64
	406	147.37	1586.28	33.76	363.39	181.13	1949.67



3-BEDROOM TYPE D

CITY WALK CRESTLANE



<u>\$</u> \$

BUILDING B

BUILDING A 1 L9 _=@

904 154.03 1657.97 8.27 89.02 В 162.30 1746.98



3-BEDROOM TYPE E

CITY WALK



99

1

L10

BUILDING B BUILDING A



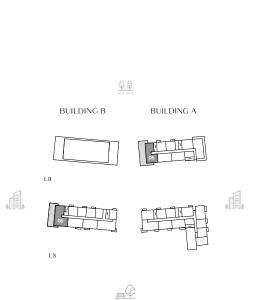
_**⊒**€

BUILDING	UNIT NUMBER	SUITE AREA		BALCONY AREA		TOTAL AREA	
		SQM	SQFT	SQM	SQFT	SQM	SQFT
B (With Double-Height Void)	1003 (Lower Level)	173.66	1869.26	20.96	225.61	194.62	2094.87
	1003 (Upper Level)	4.20	45.21	0.00	0.00	4.20	45.21
	1003 (Total)	177.86	1914.47	20.96	225.61	198.82	2140.08



3-BEDROOM TYPE F

CITY WALK



O	

		SUITE AREA		BALCONY AREA		TOTAL AREA	
BUILDING	UNIT NUMBER	SQM	SQFT	SQM	SQFT	SQM	SQFT
А	1105 (Lower Level)	189.54	2040.19	127.84	1376.06	317.38	3416.25
(With Double-Height	1105 (Upper Level)	3.23	34.77	0.00	0.00	3.23	34.77
Void)	II05 (Total)	192.77	2074.96	127.84	1376.06	320.61	3451.02
В	805 (Lower Level)	189.48	2039.55	127.87	1376.38	317.35	3415.93
(With Double-Height Void)	805 (Upper Level)	3.50	37.67	0.00	0.00	3.50	37.67
	805 (Total)	192.98	2077.22	127.87	1376.38	320.85	3453.60





3-BEDROOM TYPE G

CITY WALK



<u>\$</u> \$

BUILDING A

BUILDING B

L10

BUILDING		SUITE AREA		BALCON	IY AREA	TOTAL	AREA
BUILDING	UNIT NUMBER	SQM	SQFT	SQM	SQFT	SQM	SQFT
в	1001 (Lower Level)	176.54	1900.26	230.03	2476.02	406.57	4376.28
(With Double-Height	1001 (Upper Level)	4.08	43.92	0.00	0.00	4.08	43.92
Double-Height Void)	1001 (Total)	180.62	1944.18	230.03	2476.02	410.65	4420.20



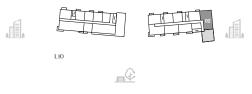
3-BEDROOM TYPE K

CITY WALK



BUILDING B

BUILDING A



BUILDING		SUITE	AREA	BALCON	TOTAL AREA		
BUILDING		SQM	SQFT	SQM	SQFT	SQM	SQFT
А	1002	177.77	1913.50	90.38	972.84	268.15	2886.34



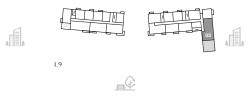
3-BEDROOM TYPE L

CITY WALK



BUILDING B

BUILDING A



BUII DING		SUITE	AREA	TOTAL AREA			
BUILDING		SQM	SQFT	SQM	SQFT	SQM	SQFT
А	903	176.87	1903.81	75.16	809.02	252.03	2712.83



3-BEDROOM TYPE M

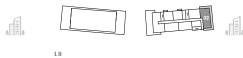
CITY WALK



<u>\$</u>

BUILDING B

B BUILDING A



.≡¢

		SUITE AREA		BALCON	IY AREA	TOTAL	. AREA
BUILDING	UNIT NUMBER	SQM	SQFT	SQM	SQFT	SQM	SQFT
А	1102 (Lower Level)	177.87	1914.58	52.32	563.17	230.19	2477.74
(With Double-Height	II02 (Upper Level)	3.15	33.91	0.00	0.00	3.15	33.91
Void)	IIO2 (Total)	181.02	1948.48	52.32	563.17	233.34	2511.65



4-BEDROOM



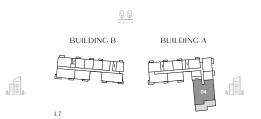
4-BEDROOM TYPE A

CITY WALK



DISCLAIMER: PLANS, DETAILS AND UNIT ORIENTATION INCLUDED ARE INDICATIVE ONLY AND ARE SUBJECT TO CHANGE BY THE DEVELOPER/SELLER AT ITS SOLE DISCRETION WITHOUT NOTICE AND/OR LIABILITY. ALL IMAGES, INCLUDING FEATURES, FINISHES, FURNISHINGS, VIEW AND SCALE ARE ILLUSTRATIVE ONLY. FINAL AREAS, ORIENTATION, DIMENSIONS, LAYOUT AND MATERIALS MAY DIFFER FROM THOSE STATED.





		SUITE	AREA	BALCON	IY AREA	TOTAL	AREA
BUILDING	UNIT NUMBER	SQM	SQFT	SQM	SQFT	SQM	SQFT
	704 (Lower Level)	277.46	2986.55	166.12	1788.10	443.58	4774.66
A (With Double-Height	704 (Upper Level)	4.21	45.32	0.00	0.00	4.21	45.32
Void)	704 (Total)	281.67	3031.87	166.12	1788.10	447.79	4819.97

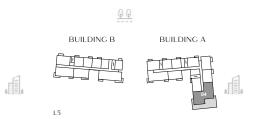
4-BEDROOM TYPE B

CITY WALK



DISCLAIMER: PLANS, DETAILS AND UNIT ORIENTATION INCLUDED ARE INDICATIVE ONLY AND ARE SUBJECT TO CHANGE BY THE DEVELOPER/SELLER AT ITS SOLE DISCRETION WITHOUT NOTICE AND/OR LIABILITY. ALL IMAGES, INCLUDING FEATURES, FINISHES, FURNISHINGS, VIEW AND SCALE ARE ILLUSTRATIVE ONLY. FINAL AREAS, ORIENTATION, DIMENSIONS, LAYOUT AND MATERIALS MAY DIFFER FROM THOSE STATED.





		SUITE	AREA	BALCON	IY AREA	TOTAL	AREA
BUILDING	UNIT NUMBER	SQM	SQFT	SQM	SQFT	TOTAL SQM 425.68 5.27 430.95	SQFT
A () A (1)	504 (Lower Level)	275.07	2960.83	150.61	1621.15	425.68	4581.98
A (With Double-Height	504 (Upper Level)	5.27	56.73	0.00	0.00	5.27	56.73
Void)	504 (Total)	280.34	3017.55	150.61	1621.15	430.95	4638.71

4 - BEDROOM

DUPLEX

DUPLEX TYPE A LOWER LEVEL

CITY WALK





		SUITE	E AREA	BALCON	SQFT SQM SQFT 1080.16 269.11 2896.68 112.05 158.08 1701.56 1192.21 427.19 4598.23 1078.76 268.60 2891.19 B (With) OVida 2891.19		SUITE	e area	BALCON			
BUILDING	UNIT NUMBER	SQM	SQFT	SQM	SQFT	SQM	SQFT	BUILDING	UNIT NUMBER	SQM	SQFT	SQM
А	G02 (Lower Level)	168.76	1816.52	100.35	1080.16	269.11	2896.68	В	G02 (Lower Level)	168.45	1813.18	100.15
(With Double-Height	G02 (Upper Level)	147.67	1589.51	10.41	112.05	158.08	1701.56		G02 (Upper Level)	147.35	1586.06	10.36
Void)	G02 (Total)	316.43	3406.02	110.76	1192.21	427.19	4598.23	Void)	G02 (Total)	315.80	3399.24	110.51
А	G03 (Lower Level)	168.38	1812.43	100.22	1078.76	268.60	2891.19	В	G03 (Lower Level)	168.38	1812.43	100.22
(With Double-Height	G03 (Upper Level)	147.29	1585.42	10.34	111.30	157.63	1696.72	(With Double-Height	G03 (Upper Level)	147.29	1585.42	10.34
Void)	G03 (Total)	315.67	3397.84	110.56	1190.06	426.23	4587.90	Void)	G03 (Total)	315.67	3397.84	110.56

DISCLAIMER: PLANS, DETAILS AND UNIT ORIENTATION INCLUDED ARE INDICATIVE ONLY AND ARE SUBJECT TO CHANGE BY THE DEVELOPER/SELLER AT ITS SOLE DISCRETION WITHOUT NOTICE AND/OR LIABILITY. ALL IMAGES, INCLUDING FEATURES, FINISHES, FURNISHINGS, VIEW AND SCALE ARE ILLUSTRATIVE ONLY. FINAL AREAS, ORIENTATION, DIMENSIONS, LAYOUT AND MATERIALS MAY DIFFER FROM THOSE STATED.

1078.01

111.51

1189.52

1078.76

111.30

1190.06

268.60

157.71

426.31

268.60

157.63

426.23

2891.19

1697.58

4588.76

2891.19

1696.72

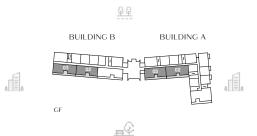
4587.90



DUPLEX TYPE A UPPER LEVEL

CITY WALK





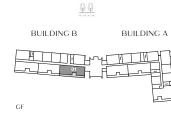
		SUITE	e area	BALCON	NY AREA	TOTAI	_ AREA	BUILDING UNIT NUMBER		SUITE AREA BALCONY AREA		TOTAL AREA			
BUILDING	UNIT NUMBER	SQM	SQFT	SQM	SQFT	SQM	SQFT	BUILDING	UNIT NUMBER	SQM	SQFT	SQM	SQFT	SQM	SQFT
А	G02 (Lower Level)	168.76	1816.52	100.35	1080.16	269.11	2896.68	В	G02 (Lower Level)	168.45	1813.18	100.15	1078.01	268.60	2891.19
(With Double-Height		G02 (Upper Level)	147.35	1586.06	10.36	111.51	157.71	1697.58							
Void)	G02 (Total)	316.43	3406.02	110.76	1192.21	427.19	4598.23	Void)	G02 (Total)	315.80	3399.24	110.51	1189.52	426.31	4588.76
А	G03 (Lower Level)	168.38	1812.43	100.22	1078.76	268.60	2891.19	В	G03 (Lower Level)	168.38	1812.43	100.22	1078.76	268.60	2891.19
(With Double-Height	G03 (Upper Level)	147.29	1585.42	10.34	111.30	157.63	1696.72	(With Double-Height	G03 (Upper Level)	147.29	1585.42	10.34	111.30	157.63	1696.72
Void)	-Height Double-Height Void)	G03 (Total)	315.67	3397.84	110.56	1190.06	426.23	4587.90							



DUPLEX TYPE A LOWER LEVEL - (M)

CITY WALK





.≡¢

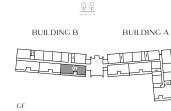
BUILDING		SUITE AREA		BALCON	IY AREA	TOTAL	_ AREA
BUILDING	UNIT NUMBER	SQM	SQFT	SQM	SQFT	SQM	SQFT
В	G0I (Lower Level)	168.39	1812.53	100.22	1078.76	268.61	2891.29
(With Double-Height	G0I (Upper Level)	147.29	1585.42	10.34	111.30	157.63	1696.72
Double-Height Void)	G0I (Total)	315.68	3397.95	110.56	1190.06	426.24	4588.01



DUPLEX TYPE A UPPER LEVEL - (M)

CITY WALK





.≡¢

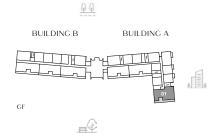
BUILDING		SUITE AREA		BALCON	IY AREA	TOTAL	_ AREA
BUILDING	UNIT NUMBER	SQM	SQFT	SQM	SQFT	SQM	SQFT
B (With Double-Height Void)	G0I (Lower Level)	168.39	1812.53	100.22	1078.76	268.61	2891.29
	G0I (Upper Level)	147.29	1585.42	10.34	111.30	157.63	1696.72
	G0I (Total)	315.68	3397.95	110.56	1190.06	426.24	4588.01



DUPLEX TYPE B LOWER LEVEL

CITY WALK





/	
<)

BUII DING		SUITE AREA		BALCON	IY AREA	TOTAL	_ AREA
BUILDING	UNIT NUMBER	SQM	SQFT	SQM	SQFT	SQM	SQFT
А	G0I (Lower Level)	177.63	1911.99	92.42	994.80	270.05	2906.79
(With Double-Height	G0I (Upper Level)	187.10	2013.93	6.06	65.23	193.16	2079.16
Void)	G0I (Total)	364.73	3925.92	98.48	1060.03	463.21	4985.95



DUPLEX TYPE B UPPER LEVEL

CITY WALK





.≡¢

BUILDING	UNIT NUMBER	SUITE AREA		BALCONY AREA		TOTAL AREA	
		SQM	SQFT	SQM	SQFT	SQM	SQFT
A (With Double-Height Void)	G0I (Lower Level)	177.63	1911.99	92.42	994.80	270.05	2906.79
	G0I (Upper Level)	187.10	2013.93	6.06	65.23	193.16	2079.16
	G0I (Total)	364.73	3925.92	98.48	1060.03	463.21	4985.95



